ROOM SELECTION PROCESS

Applicants who apply by 11:59 pm June 10, 2024, will be entered into a room lottery to receive a **Room Selection Time Ticket** to select their room in residence.

- Room Selection Time ticket for room selection will be sent to your <u>Carleton email</u> only. Please make sure to set/activate your Carleton email in advance.
- Your time ticket states the exact date and time the Housing portal will open for you
 to select your room. The date of the time ticket will follow the format;
 "MM/DD/YYYY" and the time will be in 24-hour clock format. For example:

Your lottery generated time ticket for residence room selection is 06/14/2024 at 15:45. This means that you can login to the portal to select your space on June 14th at 3.45 PM.

- The room selection function on the Housing portal will **only** become available from the exact date & time listed in your time ticket confirmation email. If your date/time hasn't started yet, you will not be able to proceed with selecting a room.
- Room selection will be open from the start date/time on your ticket and until June 28th, 2024, 11.59 PM.

Step 1: Once your Time Ticket opens, Log into the Housing Portal:

- Click on **Housing Application** on the top bar.
- Choose Academic Year 2024-2025 and select "Continue."

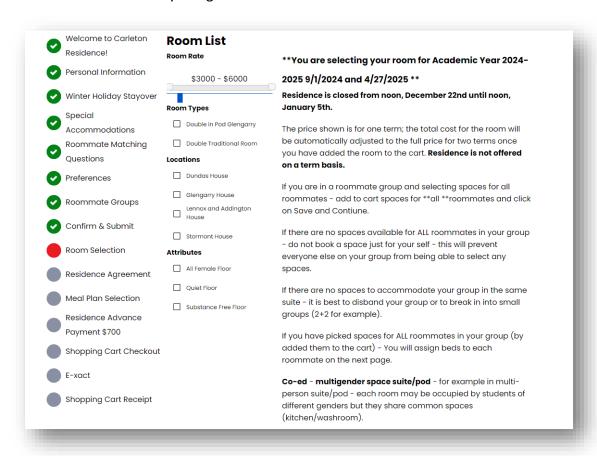
Step 2: This will bring you to Application Status, select "Save & Continue."

Step 3: <u>Room Selection</u>: you can now select your residence room for the Academic Year 2024-2025.

There are multiple ways to filter your search results:

- Room Types: this allows you to filter the inventory by room types. Such as:
 - Double traditional Room: double room with a washroom shared between two rooms OR a double room using communal washrooms on the floor.

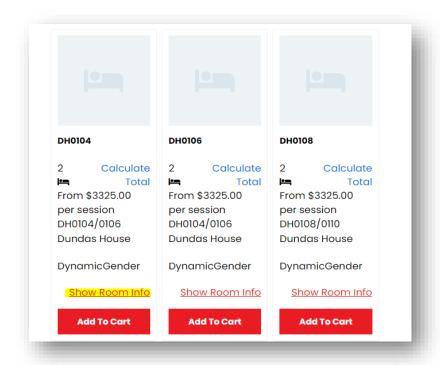
- Double Pods: a double room with shared washrooms, and a common sitting area with other rooms (4-5 students to share one full bathroom and one powder room).
- Locations: filter by specific buildings.
- Attributes: filter by designated floors.



The information about each room shows the room number, how many beds are in the room, the price of the room for **one** term, and whether it is a Co-ed or Dynamic gender room.

- **Co-ed room** means that different genders can occupy a room/suite/pod.
- **Dynamic Gender** room means that the gender of the first person to select that room determines the gender for all other spaces in the room/suite/pod.

To review room information, select "Show Room Info



Room Info shows you the building name, floor/suite number and room number in an Alphanumeric format.

For example, Dundas Building, room 104 will show as **DH0104**.

- The first two letters represent the building: **DH** Dundas
- The first two digits in the number represent the floor DH [01] means 1st floor.
- If the last digit ends 1 or **2** (as in **DH0104-1** or **DH0104-2**) this is a double room (two students sharing one room).
- If the last digit is **0** this is a single room (first year students are not eligible to select single rooms).
- For Suites and Pods, we use **letters such as A, B, C, D** to identify the different rooms in a suite/pod. For example: Glengarry pod, 3rd floor, room number 306, room C bed 1 (of 2) will be: **GH0306C1**.

Step 4: Once you are confident in your selection, select "**Add to Cart**". You will then be assigned to the next available bed in that room.

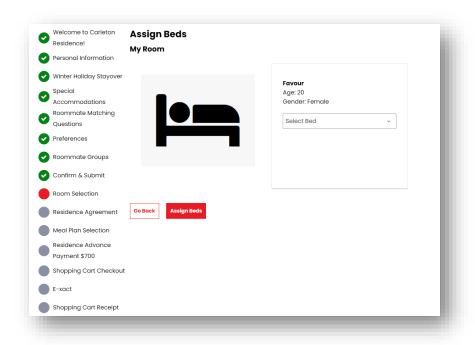
Adding a room to your cart does NOT assign you to this room yet – you must complete all remaining steps to ensure you have the room confirmed. There is a timer set for 10 minutes – if you have not completed all remaining steps the room will be released back to the available inventory.

If you are in a roommate group, remember whomever holds the earliest time ticket will be able to assign your entire roommate group. Use **Add to Cart** function select a space for each person in your roommate group.

If there is no room/pod to accommodate your entire roommate group we suggest you split up your roommate group into smaller groups or select spaces individually from the remaining inventory.

Select "Save & Continue" to confirm your selection.

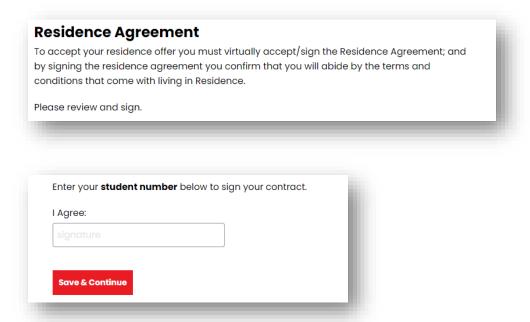
Here you assign a bed to yourself; if you are in the roommate group – you need to assign everyone a bed as well.



Step 5: <u>Residence Agreement</u>: Review the document as it outlines all conditions of your residence stay.

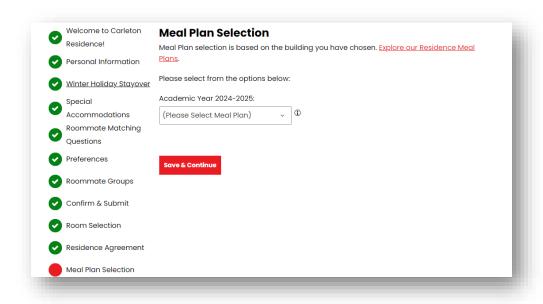
You must sign the agreement by entering your Student Number or, for students currently under 18 years of age, by providing the contact information for a parent or a legal guardian.

By signing the residence agreement, you confirm that you will abide by the terms and conditions for living in Residence. Once you have signed it, select "Save & Continue" to proceed.



Step 6: Meal Plan Selection: Select your choice from the drop box below:

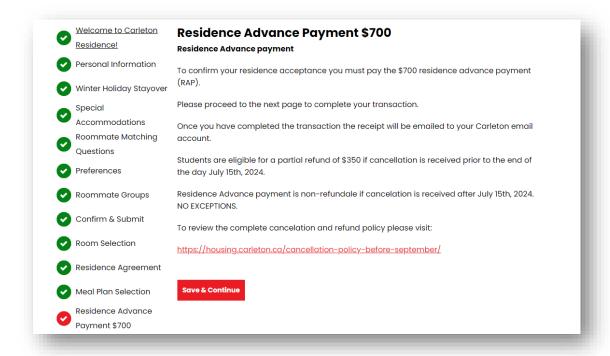
You can review the difference between these meal plans on the website linked on the page. Once you are done, select "Save & Continue" to proceed.



Step 7: <u>Residence Advance Payment</u>: To confirm your residence acceptance, you are required to pay the \$700 Residence Advance Payment (RAP). The RAP is partially refundable for <u>Non-Guaranteed First Year</u> students should you cancel before or on **July 15th**, **2024**. Click

here to review our Cancellation Policy: <u>Cancellation Policy Before September</u>, <u>January</u>, <u>or Early/Late Summer Move In - Housing and Residence Life Services (carleton.ca)</u>.

Select "Save & Continue" to proceed to make payment and complete your application.



Once you have successfully selected a space(s) and paid your RAP, you should be able to view **your** Application Status and Booking Summary.

To make any changes to your booking, you can select "Manage my Booking" below and change your room or cancel your booking completely. Please refer to our website for the cancellation policy and deadlines.

- By selecting Change My Room you do not cancel your current booking you simply go back to browse available options.
- If you see another room you prefer you can **Select & Save** at this time the change is made, and your previous booking is canceled, and the new one is added instead.
- Change My Room option will be available until June 28th, 2024, 11:59PM

For any inquiries regarding residence please contact us at residence@carleton.ca.

